


GEOGRAPHY

Paper 2 Core Human Geography INSERT 9696/21 October/November 2019

1 hour 30 minutes

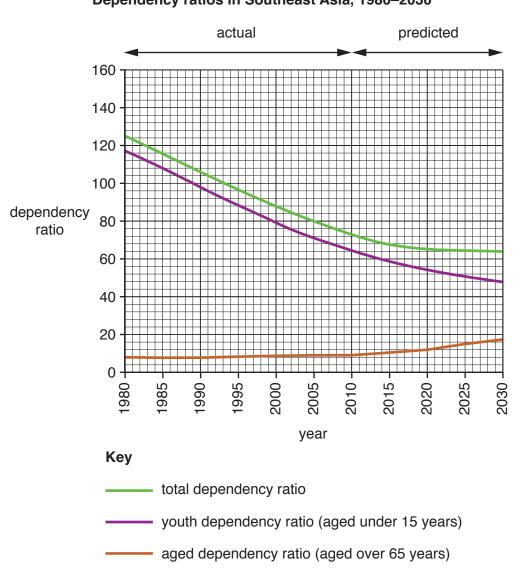


READ THESE INSTRUCTIONS FIRST

This Insert contains all the resources referred to in the questions.

This document consists of 4 printed pages.

[Turn over



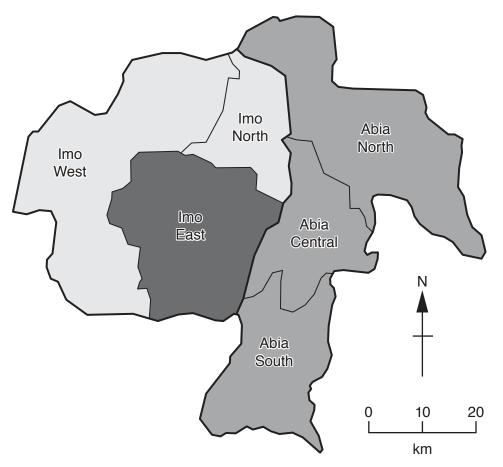
Dependency ratios in Southeast Asia, 1980–2030

Fig. 1.1 for Question 1

https://xtremepape.rs/

Fig. 2.1 for Question 2





*Remittances of money, cloth and food were measured.

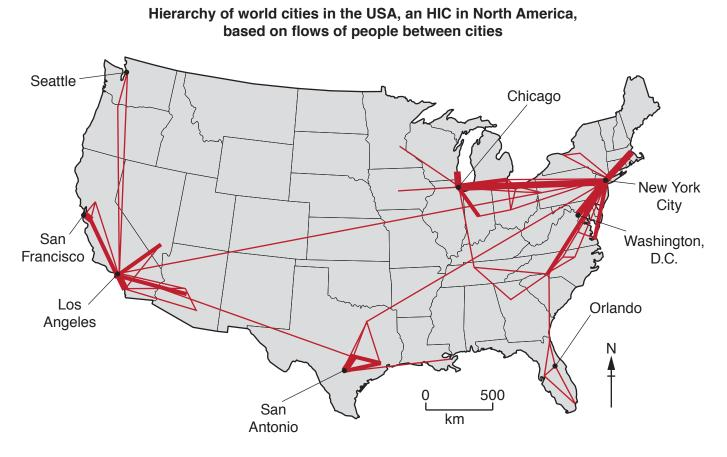
Key

impact of remittances from rural-urban migrants

- high
- moderate
- low
- State boundary
- district boundary



4



The greater the number, width and density of flow lines, the more important the world city.

Permission to reproduce items where third-party owned material protected by copyright is included has been sought and cleared where possible. Every reasonable effort has been made by the publisher (UCLES) to trace copyright holders, but if any items requiring clearance have unwittingly been included, the publisher will be pleased to make amends at the earliest possible opportunity.

To avoid the issue of disclosure of answer-related information to candidates, all copyright acknowledgements are reproduced online in the Cambridge Assessment International Education Copyright Acknowledgements Booklet. This is produced for each series of examinations and is freely available to download at www.cambridgeinternational.org after the live examination series.

Cambridge Assessment International Education is part of the Cambridge Assessment Group. Cambridge Assessment is the brand name of the University of Cambridge Local Examinations Syndicate (UCLES), which itself is a department of the University of Cambridge.

© UCLES 2019

9696/21/INSERT/O/N/19